
## APD Receiver Module for 2.5 Gb/s

### **Key Features**

- Hermetic, 14 pin butterfly package with multisourced footprint
- FC/PC, SC or ST connector
- InGaAs APD with low noise GaAs MMIC preamplifier
- AC-coupled, single-ended data output
- Operates between 1250 nm and 1620 nm
- 1.7 GHz typical bandwidth
- -34 dBm typical sensitivity
- -3 dBm typical overload

### Applications

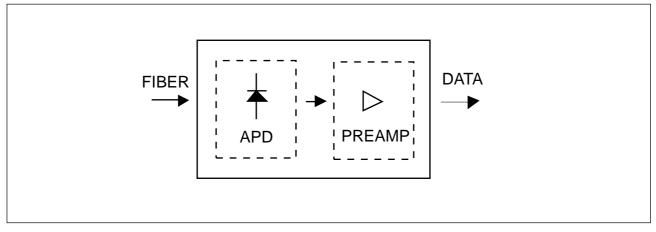
- SDH STM-16 LH
- SONET OC-48 LR
- Digital recievers to 2.5 Gb/s
- Analog receivers to 1.7 GHz



### Description

Fiber optic receiver front-end module for STM-16 and OC-48 applications. The module includes an InGaAs Avalanche Photo Diode (APD), with a low noise GaAs MMIC preamplifier in a 14 pin butterfly package. The module is equipped with an internal thermistor. The single-mode fiber pigtail is terminated with a customer specified connector. The module operates between 1250 and 1620 nm. The electrical output is AC-coupled, single ended and inverted i.e., light on equals logic low.

# ERICSSON 🗾





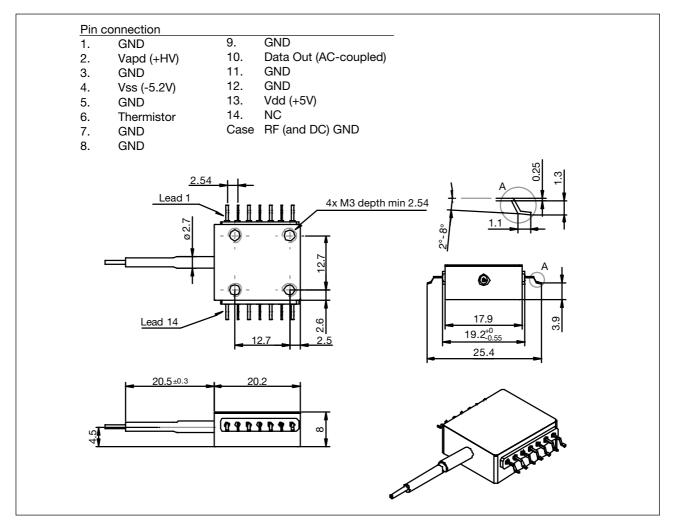


Figure 2. Pin description

### **Optical and Electrical AC Characteristics**

Electrical and optical characteristics over recommended operating conditions, unless otherwise noted.

Parameter	Conditions	Symbol	Min	Тур	Max	Unit
Minimum bandwidth (-3dB)	-30dBm < Pf < -6dBm	$BW_{min}$	1.3	1.5	1.8	GHz
Bandwidth variation	-30dBm < Pf < -6dBm	α		1.2	1.3	
	$BW_{max} = \alpha \cdot BW_{min}$					
Gain peaking		$\delta_{Peak}$		0	1	dB
Sensitivity: Pf @ BER = 1.10 <sup>-10</sup>	2.5 Gbps NRZ,	Pr		-34	-32	dBm
	PRBS 2 <sup>23</sup> -1, $\lambda$ =1550 nm					
Overload: Pf @ BER = 1.10 <sup>-10</sup>	2.5 Gbps NRZ,	Pol	-6	-3		dBm
	PRBS 2 <sup>23</sup> -1, $\lambda$ =1550 nm					
Output signal swing	-30dBm < Pf < -6dBm	V <sub>Out</sub>	20		1000	mV <sub>P-P</sub>
	$R_L = 50\Omega$ , $\lambda = 1550$ nm, ER ~1	0				
AC transimpedance	$R_L = 50\Omega$ , $Tz = dV_{Out}/I_{Ph}$ , ave	Tz		1.8		kΩ
Logic sense	Data out		Light	"ON" = Lo	gic "LOW	11

### **Optical and Electrical DC Characteristics**

Electrical and optical characteristics over recommended operating conditions, unless otherwise noted.

Parameter	Conditions	Symbol	Min	Тур	Max	Unit
DC Power supply current		l <sub>dd</sub>		115	130	mA
		l <sub>ss</sub>		90	100	mA
Power consumption		P <sub>Con</sub>		1.0	1.25	W
APD Responsivity	$\lambda = 1300 \text{ nm}, \text{ M} = 12$	R <sub>13(12)</sub>		10.5		A/W
	$\lambda$ = 1550 nm, M = 12	R <sub>15(12)</sub>		11.5		A/W
Thermistor, NTC	T = 25°C	R <sub>Th(25)</sub>	2925	3000	3075	Ω
Optical reflectance		s11			-27	dB

### **Recommended Operating Conditions**

Parameter	Symbol	Min	Тур	Max	Unit
Optical wavelength	λ	1250		1620	nm
Case temperature	T <sub>Case</sub>	0		70	°C
DC Power supply voltage	$V_{dd}$	4.7	5.0	5.3	V
	V <sub>ss</sub>	-5.5	-5.2	-4.9	V
APD bias	V <sub>Pin</sub>	30		85	V

### **Absolute Maximum Ratings**

Parameter	Symbol	Min	Max	Unit
DC Power supply voltage	$V_{dd}$	-0.5	6.5	V
	V <sub>ss</sub>	-7.0	0.5	V
Storage temperature	T <sub>Stg</sub>	-40	85	°C

**CAUTION:** Stresses outside those listed in "Absolute Maximum Ratings" may cause permanent damage to the device. This is a stress only rating and operation of the device at these or any other conditions above those indicated in the operational sections of this specification is not implied.

### PGR 203 14

### **Handling Precautions**

This device may be damaged as a result of electrostatic discharge (ESD). Take proper precautions during both handling and testing. This typically includes grounded wrist wraps, workbenches and floor mats in ESD controlled areas. Semiconductor devices may be damaged by current surges, use appropriate transient protection.

#### **Quality Assurance**

Ericsson Microelectronics commitment to quality has been proven through a decade of semiconductor device production and has been confirmed to ISO 9001. Opto product qualification is made according to the intention of applicable Telcordia standards.

#### **Connector Options**

FC/PC SC ST (Other connectors available on request)

Information given in this data sheet is believed to be accurate and reliable. However no responsibility is assumed for the consequences of its use nor for any infringement of patents or other rights of third parties which may result from its use. No license is granted by implication or otherwise under any patent or patent rights of Ericsson Microelectronics. These products are sold only according to Ericsson Microelectronics' general conditions of sale, unless otherwise confirmed in writing.

Product specifications subject to change without notice.

Ericsson Microelectronics AB SE-164 81 Kista, Sweden Telephone: +46 8 757 50 00

www.ericsson.com/microelectronics For local sales contacts, please refer to our website or call: Int + 46 8 757 47 00, Fax: +46 8 757 47 76